

ACTION TAKEN REPORT

Academic year 2021-2022

Date: 25-07-2022

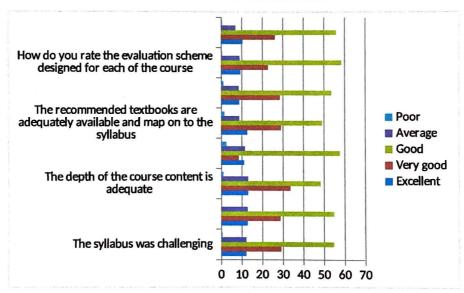
A curriculum committee has been convened by IQAC with all the in-charges/ Heads of the Departments under the chairmanship of the principal to bring feedback analysis to their notice to find out the possibility for any changes offered by their respective departments.

The Head of the Departments in turn have conducted a curriculum meeting in their respective departments and suggested the possibilities in accordance with the demands of the stake holders.

Feedback was collected annually on the curriculum aspects like content, design and implementation. It was collected from different stakeholders like students, alumni, faculty and professionals. Based on the collected and analyzed feedbacks report was prepared and necessary actions were executed and plan of action was formulated.

1. NAME OF THE STAKEHOLDER: STUDENT

A questionnaire was devised to collect the feedback from the students. Responses were recorded on a special five-point scale. The graph below shows the responses of the students. 12% of the students felt excellent about syllabus being challenging. 33% felt excellent about the content and the relevance of the course while 13% responded excellent when asked about whether the depth of the content is adequate. 11% felt excellent about the size of the syllabus in terms of the load of the students. 13% felt excellent about the availability of the recommended textbooks. 9% felt excellent about the syllabus enabled them to improve the ability to formulate, analyse and solve problems. Overall experience was excellent for 9.4% of the students. 10% of the students felt excellent about the evaluation scheme designed for each course.

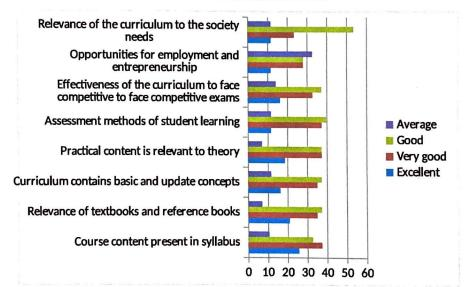


STUDENT FEEDBACK RESPONSE

- 1. To introduce structured group interviews and self-assessment under the evaluation system for students.
- 2. Regarding the size of the syllabus in terms of the load of the students, recommendations will be sent to the university and DCI.

2. NAME OF THE STAKEHOLDER: TEACHER

A questionnaire was devised to collect the feedback from the faculty. Responses were recorded using four options. The graph below shows the responses of the teachers.25.6% of teachers chose excellent in relation to course content present in the syllabus. 21% felt excellent for relevance of textbook and reference books and 16% of the teachers opted excellent for curriculum containing basic and updated concepts. 19% of the teachers felt excellent about practical content being relevant to theory. 12% of the teachers felt assessment methods of student learning are excellent. 16% of the teachers responded as excellent when asked about the effectiveness of the curriculum to face competitive exams while 11.6% felt excellent about the opportunities for employment. 11.6% of the teachers felt excellent about the relevance of the curriculum to the society needs.



TEACHER FEEDBACK RESPONSE

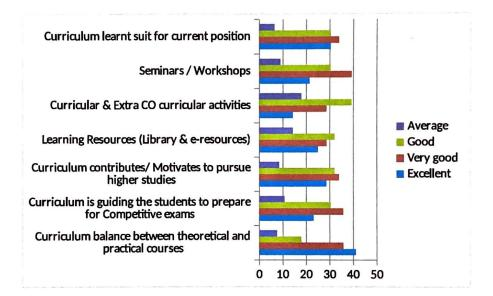
ACTION TAKEN REPORT:

- 1. To introduce faculty development programmes at the university level.
- **2.** Several training programs were organized to improve the competencies for facing the competitive exams.

3. NAME OF THE STAKEHOLDER: ALUMNI

A questionnaire was devised to collect the feedback from the alumni. Responses were recorded using four options. The graph below shows the responses of the alumni.92% of the alumni felt excellent regarding the curriculum balance between theory and practical and 84% chose excellent in relation to contribution of the course to pursue higher studies.82% felt excellent for learning resources (library & e-resources) and 78% of the alumni opted excellent for curricular and extra Co-curricular activities whereas 80% felt excellent in relation to seminars/workshops.94% of the alumni felt excellent for the suitability of their current position and curriculum.

ALUMNI FEEDBACK RESPONSE



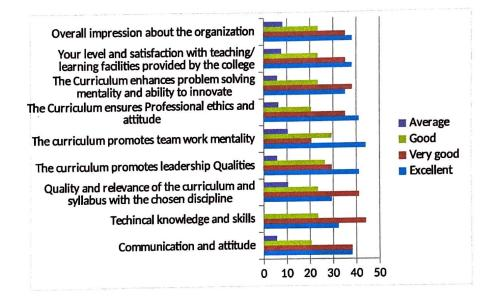
ACTION TAKEN REPORT:

- 1. Playground facilities were made available to the students and support was provided in the institution and students are permitted to participate in various events organized by different establishments.
- 2. Library was provided with internet facilities and the timings are extended and several learning platforms are also included.

4

4. NAME OF THE STAKEHOLDER: EMPLOYERS

A questionnaire was devised to collect the feedback from the professionals. Reponses were recorded using 4 options. The graph below shows the responses of the employers. 38.2% of the employers felt communication and attitude as excellent. 32.4% felt technical knowledge and skills were excellent. The quality and relevance of the curriculum to the chosen discipline was 29.4%. 41.2% felt having very good leadership qualities. Excellent team work ability response by 44.1%. 41.2% employers felt the curriculum ensures professional ethics and attitude. 35.3% felt the curriculum enhance problem solving mentality and ability to innovate. 38.2% felt excellent satisfaction with college teaching .38.2% felt the overall impression about the organisation was excellent.



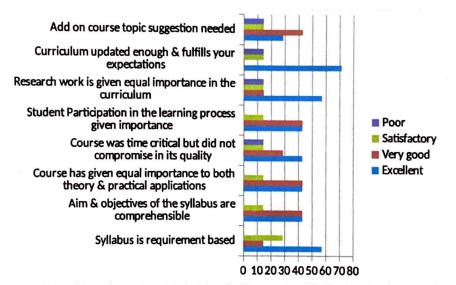
EMPLOYERS' FEED BACK RESPONSE

ACTION TAKEN REPORT:

- 1. Students assigned tasks to lead juniors to improve leadership qualities.
- 2. Teachers are asked to take special interest to slow learners.
- 3. Mentors are allotted to each class to improve in weak areas of the subject.

5. NAME OF THE STAKEHOLDER: PROFESSIONAL

A questionnaire was devised to collect the feedback from the professionals. Responses were recorded using four options. The graph below shows the responses of the professionals. 43% of the professionals felt excellent that the syllabus is requirement based and 43% chose excellent in relation to the comprehensible aim & objectives of the syllabus. 43% felt excellent that course had given equal importance to both theory and practical application and 43% of professionals felt excellent that course time was critical and not compromised in its quality and 43% felt excellent as student participation in the learning process was given importance and only 57% felt excellent regarding the importance given for research work in the curriculum 71% of the alumni felt excellent for updated curriculum and 29% felt excellent need for the add-on course topic.



PROFESSIONAL FEEDBACK RESPONSE

ACTION TAKEN REPORT:

- 1. Research activities were encouraged among all the departments and necessary support was given by the institution.
- 2. Faculty guided the students to conduct research and which also received funding from reputed organizations.
- 3. Scientific journal was restructured for the students to publish their research work.
- 4. MOU's were signed with several institutions to facilitate the research.
- 5. Institution organized and encouraged attending several add-on courses

Table: 1

| | STUDENT F | EEDBACK RESE | PONSES | | | |
|------|---|--------------|----------------|----------------|-----------|----------|
| S.No | Question | EXCELLENT | VERY GOOD | GOOD | AVERAGE | POOR |
| 1. | The syllabus was challenging | 50(12.1%) | 120(29%) | 226(54.6 %) | 50(12.1%) | 2(0.5%) |
| 2. | Content of the course and relevance of the units | 53(12.8%) | 119(28.7 %) | 227(54.8 %) | 53(12.8%) | 2(0.2%) |
| 3. | The depth of the course content is adequate | 54(13%) | 139(33.6 %) | 200(48.3 %) | 54(13%) | 0(0%) |
| 4. | Size of the syllabus in terms of the load of students | 46(11.1%) | 35(8.4%) | 239(57.7 %) | 47(11.4%) | 10(2.5%) |
| 5. | The recommended textbooks are adequately available and map on to the syllabus | 52(12.6%) | 120(29%) | 203(49%) | 36(8.7%) | 6(1.5%) |
| 6. | Syllabus enabled to improve the ability to formulate, analyze and solve problems | 36(8.7%) | 118(28.5 %) | 222(53.6 %) | 35(8.5%) | 4(1%) |
| 7. | How do you rate the evaluation scheme designed for each of the course | 39(9.4%) | 94(22.7%) | 242(58.5 %) | 37(8.9%) | 2(0.5%) |
| 8. | Overall Experience | 43(10.4%) | 108(26.1 %) | 232(56%) | 29(7%) | 2(0.5%) |

Total no of responses:414

| TEACHERS FEEDBACK RESPONSES | | | | | | | | | |
|-----------------------------|---|-----------|--------------|-----------|-----------|--|--|--|--|
| S.N o | Question | EXCELLENT | VERY GOOD | GOOD | AVERAGE | | | | |
| 1. | Course content present in syllabus | 11(25.6%) | 16(37.2%) | 14(32.6%) | 4(10.5%) | | | | |
| 2. | Relevance of textbooks and reference books | 9(20.9%) | 15(34.9%) | 16(37.2%) | 3(7%) | | | | |
| 3. | Curriculum contains basic and update concepts | 7(16.3%) | 15(34.9%) | 16(37.2%) | 5(11.6%) | | | | |
| 4. | | 8(18.6%) | 16(37.2%) | 16(37.2%) | 3(7%) | | | | |
| 5. | Assessment methods of student learning | 5(11.6%) | 16(37.2%) | 17(39.5%) | 5(11.6%) | | | | |
| 6. | Effectiveness of the curriculum to face competitive exams | 7(16.3%) | 14(32.6%) | 16(37.2%) | 6(14%) | | | | |
| 7. | | 30(11.6%) | 5(27.9%) | 4(27.9%) | 1(32.6%) | | | | |
| 8. | Relevance of the curriculum to the society needs | 30(11.6%) | 8(23.3%) | 23(53.5%) | 30(11.6%) | | | | |

Table: 3

ALUMNI FEEDBACK RESPONSES

| S.No | Question | EXCELLENT | VERY GOOD | GOOD | AVERAGE |
|------|--|----------------------|-----------|-----------|-----------|
| 1. | Curriculum balance between theoretical and practical courses | 23(41.1%) | 20(35.7%) | 10(17.9%) | 4(7.5%) |
| 2. | Curriculum is guiding the students to prepare for Competitive exams | 13(23.2%) | 20(35.7%) | 17(30.4%) | 6(10.7%) |
| 3. | Curriculum contributes/ Motivates to pursue higher studies | 16(28.6%) | 19(33.9%) | 18(32.1%) | 5 (8.4%) |
| 4. | Learning Resources (Library & e- resources) | 14(25%) | 16(28.6%) | 18(32.1%) | 8(14.3%) |
| 5. | Curricular & Extra CO curricular activities | 8(14.3%) | 16(28.6%) | 22(39.3%) | 10(17.9%) |
| 6. | Seminars / Workshops | 12(21.4%) | 22(39.3%) | 17(30.4%) | 5(8.9%) |
| 7. | Curriculum learnt suit for current position | 17(30.4%) | 22(33.9%) | 17(30.4%) | 3 (6.4%) |
| | | Total no of response | es:56 | | |

| Table: | | SIONAL FEEDBAC | | | |
|--------|---|-----------------|-----------|--------------|----------|
| S.N | Question | EXCELLENT | VERY GOOD | SATISFACTORY | POOR |
| 0 | | | | | |
| 1. | Syllabus is requirement based | 4(57.1%) | 1(14.3%) | 2(28.6%) | 0(0%) |
| 2. | Aim & objectives of the syllabus are comprehensible | 3(42.9%) | 3(42.9%) | 1(14.3%) | 0(0%) |
| 3. | Course has given equal importance to both theory & practical applications | 3(42.9%) | 3(42.9%) | 1(14.3%) | 0(0%) |
| 4. | Course was time critical but did not compromise in its quality | 3(42.9%) | 2(28.6%) | 1(14.3%) | 1(14.3%) |
| 5. | Student participation in the learning process given importance | 3(42.9%) | 3(42.9%) | 1(14.3%) | 0(0%) |
| 6. | Research work is given equal importance in the curriculum | 4(57.1%) | 10(14.3%) | 1(14.3%) | 1(14.3%) |
| 7. | | 5(71.4%) | 0(0%) | 1(14.3%) | 1(14.3%) |
| 8. | Add on course topic suggestion needed | 18(28.6%) | 3(42.9%) | 1(14.3%) | 1(14.3%) |
| | Το | tal no of respo | onses:07 | | • |

| s.no. | QUESTIONS | EXCELLENT | VERY GOOD | GOOD | AVERAGE |
|-------|---|-----------|-----------|----------------|----------|
| 1. | Communication and attitude | 13(38.2%) | 13(38.2%) | 7(20.6% | 2(5.6%) |
| 2. | Technical knowledge and skills | 11(32.4%) | 15(44.1%) | (23.5%) | (0%) |
| 3. | Quality and relevance of the curriculum and syllabus with the chosen discipline | (24.9%) | (41.2%) | 8(23.5%) | 3(10.5%) |
| 4. | The curriculum promotes leadership gualities | 14(41.2%) | 10(29.4%) | 9(26.5%) | 2(5.8%) |
| 5. | The curriculum promotes team work mentality | 15(44.1%) | 7(20.6%) | 8(29.4%) | 3(10.5%) |
| 6. | The Curriculum ensures Professional ethics and attitude | 14(41.2%) | 12(35.3%) | 7(20.6%) | 2(6.4%) |
| 7. | The Curriculum enhances problem solving mentality and ability to innovate | 12(35.3%) | 13(38.2%) | 8(23.5%) | 2(5.9%) |
| 8. | Your level and satisfaction with teaching/ learning facilities provided by the college | 13(38.2%) | 12(35.3%) | 8(23.5%) | 2(7.6%) |
| 9. | Overall impression about the organization | 13(38.2%) | 12(35.3%) | 8(23.5% | 3(8.2%) |

PRINCIPAL DEIACIPAL Institute of D enora Institute of Dental Sciences RAJANAGARAM

9

 Image: Construction of the second second

ACTION TAKEN REPORT

Academic year 2020-2021

Date: 30-04-2021

A curriculum committee has been convened by IQAC with all the in-charges/ Heads of the Departments under the chairmanship of the principal to bring feedback analysis to their notice to find out the possibility for any changes offered by their respective departments.

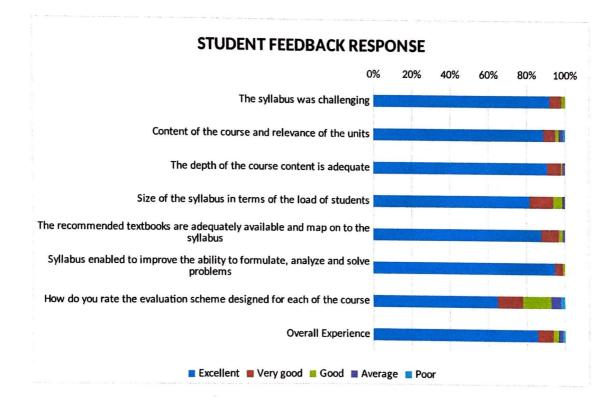
The Head of the Departments in turn have conducted a curriculum meeting in their respective departments and suggested the possibilities in accordance with the demands of the stake holders.

Feedback was collected annually on the curriculum aspects like content, design and implementation. It was collected from different stakeholders like students, alumni, faculty and professionals. Based on the collected and analyzed feedbacks report was prepared and necessary actions were executed and plan of action was formulated.

1

1.NAME OF THE STAKEHOLDER: STUDENT

A questionnaire was devised to collect the feedback from the students. Responses were recorded on a special five-point scale. The graph below shows the responses of the students.92% of the students felt excellent about syllabus being challenging.89% felt excellent about the content and the relevance of the course while 91% responded excellent when asked about whether the depth of the content is adequate. 82% felt excellent about the size of the syllabus in terms of the load of the students. 88% felt excellent about the availability of the recommended textbooks.95% felt excellent about the syllabus enabled them to improve the ability to formulate, analyse and solve problems. Overall experience was excellent for 86% of the students.65% of the students felt excellent about the evaluation scheme designed for each course.

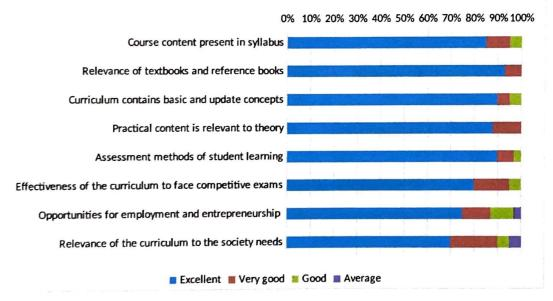


ACTION TAKEN REPORT:

- **1.** The evaluation systems for each course have been revised by including structured group interview and also self-assessment.
- 2. Regarding the size of the syllabus in terms of the load of the students, recommendations will be sent to the university and DCI.

2.NAME OF THE STAKEHOLDER: TEACHER

A questionnaire was devised to collect the feedback from the faculty. Responses were recorded using four options. The graph below shows the responses of the teachers.85% of teachers chose excellent in relation to course content present in the syllabus.93% felt excellent for relevance of textbook and reference books and 90% of the teachers opted excellent for curriculum containing basic and updated concepts.88% of the teachers felt excellent about practical content being relevant to theory.90% of the teachers felt assessment methods of student learning are excellent.80% of the teachers responded as excellent when asked about the effectiveness of the curriculum to face competitive exams while 75% felt excellent about the opportunities for employment.70% of the teachers felt excellent about the relevance of the curriculum to the society needs.



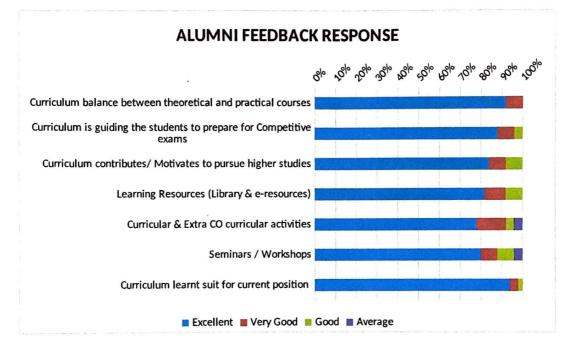
TEACHER FEEDBACK RESPONSE

ACTION TAKEN REPORT:

- Various outreach activities has been planned to imbibe social values and faculty is encouraged to discuss the topics in detail with clear practical live examples of the contents of the subject.
- Several training programs were organized to improve the competencies for facing the competitive exams.

3.NAME OF THE STAKEHOLDER: ALUMNI

A questionnaire was devised to collect the feedback from the alumni. Responses were recorded using four options. The graph below shows the responses of the alumni.92% of the alumni felt excellent regarding the curriculum balance between theory and practical and 84% chose excellent in relation to contribution of the course to pursue higher studies.82% felt excellent for learning resources (library & e-resources) and 78% of the alumni opted excellent for curricular and extra Co-curricular activities whereas 80% felt excellent in relation to seminars/workshops.94% of the alumni felt excellent for the suitability of their current position and curriculum.



ACTION TAKEN REPORT:

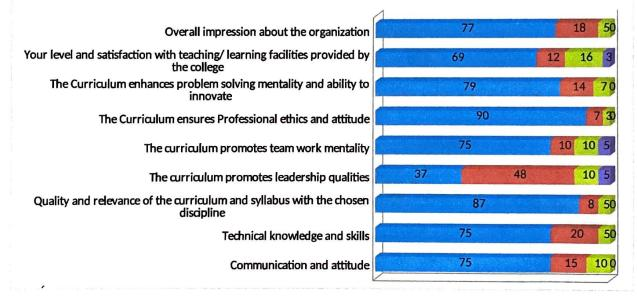
- 1. Playground facilities were made available to the students and support was provided in the institution and students are permitted to participate in various events organized by different establishments.
- 2. Library was provided with internet facilities and the timings are extended and several learning platforms are also included.

4. NAME OF THE STAKEHOLDER : EMPLOYERS

A questionnaire was devised to collect the feedback from the professionals. Reponses were recorded using 4 options. The graph below shows the responses of the employers. 75% of the employers felt communication and attitude as excellent. 75% felt technical knowledge and skills were excellent. The quality and relevance of the curriculum to the chosen discipline was 87%. 48% felt having very good leadership qualities. Excellent team work ability response by 75%. 90% employers felt the curriculum ensures professional ethics and attitude. 79% felt the curriculum enhance problem solving mentality and ability to innovate. 69% felt excellent satisfaction with college teaching .75% felt the overall impression about the organisation was excellent.

EMPLOYERS' FEED BACK RESPONSE

EXCELLENT VERY GOOD SOOD AVERAGE



- 1. Students assigned tasks to lead juniors to improve leadership qualities.
- 2. Teachers are asked to take special interest to slow learners.
- 3. Mentors are allotted to each class to improve in weak areas of the subject.

5.NAME OF THE STAKEHOLDER: PROFESSIONAL

A questionnaire was devised to collect the feedback from the professionals. Responses were recorded using four options. The graph below shows the responses of the professionals.90% of the professionals felt excellent that the syllabus is requirement based and 83% chose excellent in relation to the comprehensible aim & objectives of the syllabus.87% felt excellent that course had given equal importance to both theory and practical application and 87% of professionals felt excellent that course time was critical and not compromised in its quality and 77% felt excellent as student participation in the learning process was given importance and only 57% felt excellent regarding the importance given for research work in the curriculum 70% of the alumni felt excellent for updated curriculum and 60% felt excellent need for the add-on course topic.



- 1. Research activities were encouraged among all the departments and necessary support was given by the institution.
- 2. Faculty guided the students to conduct research and which also received funding from reputed organizations.
- 3. Scientific journal was restructured for the students to publish their research work.
- 4. MOU's were signed with several institutions to facilitate the research.
- 5. Institution organized and encouraged attending several add-on courses

| able: | - | | | | | |
|-------|---|--------------|---------|---------|---------|-------|
| - | STUDENT F | EEDBACK RESE | ONSES | | | |
| i.No | Question | EXCELLENT | VERY | GOOD | AVERAGE | POOR |
| 1. | The syllabus was challenging | 203(92%) | 13(6%) | 4(2%) | 0(0%) | 0(0%) |
| 2. | Content of the course and relevance of the units | 196(89%) | 12(6%) | 5(2%) | 5(2%) | 2(1%) |
| 3. | The depth of the course content is adequate | 200(91%) | 16(7%) | 2(1%) | 2(1%) | 0(0%) |
| 4. | Size of the syllabus in terms of the load of students | 181(82%) | 27(12%) | 10(5%) | 2(1%) | 0(0%) |
| 5. | The recommended textbooks are adequately available and map on to the syllabus | 194(88%) | 17(9%) | 5(2%) | 2(1%) | 0(0%) |
| 6. | Syllabus enabled to improve the ability to formulate, analyze and solve problems | 209(95%) | 9(4%) | 2(1%) | 0(0%) | 0(0%) |
| 7. | How do you rate the evaluation scheme designed for each of the course | 143(65%) | 30(13%) | 33(15%) | 10(5%) | 4(2%) |
| 8. | Overall Experience | 190(86%) | 18(8%) | 6(3%) | 4(2%) | 2(1%) |

Total no of responses:220

| fable: | TEACHERS FEEDBACK RESPONSES | | | | | | | | | |
|----------|---|-----------|--------------|--------|---------|--|--|--|--|--|
| S.N o | Question | EXCELLENT | VERY GOOD | GOOD | AVERAGE | | | | | |
| 1. | Course content present in syllabus | 34(85%) | 4(10%) | 2(5%) | 0(0%) | | | | | |
| 2. | Relevance of textbooks and reference books | 37(93%) | 3(7%) | 0(0%) | 0(0%) | | | | | |
| 3. | Curriculum contains basic and update concepts | 36(90%) | 2(5%) | 2(5%) | 0(0%) | | | | | |
| 4. | Practical content is relevant to theory | 35(88%) | 5(12%) | 0(0%) | 0(0%) | | | | | |
| 5. | Assessment methods of student learning | 36(90%) | 3(7%) | 1(3%) | 0(0%) | | | | | |
| 6. | Effectiveness of the curriculum to face competitive exams | 32(80%) | 6(15%) | 2(5%) | 0(0%) | | | | | |
| 7. | Opportunities for employment and entrepreneurship | 30(75%) | 5(12%) | 4(10%) | 1(3%) | | | | | |
| 8. | Relevance of the curriculum to the society needs | 28(70%) | 8(20%) | 2(5%) | 2(5%) | | | | | |

Table: 3

ALUMNI FEEDBACK RESPONSES

| Question | EXCELLENT | VERY GOOD | GOOD | AVERAGE |
|--|--|--|--|---|
| | | | 5/55/1 | 0/00/) |
| | 46(92%) | | | 0(0%) |
| Curriculum is guiding the students to prepare for | 44(88%) | 4(8%) | | 0 (0%) |
| Curriculum contributes/ Motivates to pursue higher studies | 42(84%) | 4(8%) | 4(8%) | 0 (0%) |
| Learning Resources (Library & e-resources) | 41(82%) | 5(10%) | 4(8%) | 0 (0%) |
| Curricular & Extra CO curricular activities | 39(78%) | 7(14%) | 2(4%) | 2(4%) |
| Seminars / Workshops | 40(80%) | 4(8%) | 4(8%) | 2(4%) |
| Curriculum learnt suit for current position | 47(94%) | 2(4%) | 1(2%) | 0 (0%) |
| | Curriculum balance between theoretical and practical courses Curriculum is guiding the students to prepare for Competitive exams Curriculum contributes/ Motivates to pursue higher studies Learning Resources (Library & e-resources) Curricular & Extra CO curricular & Extra CO curricular activities Seminars / Workshops Curriculum learnt suit for | Curriculum balance between theoretical and practical courses46(92%)Curriculum is guiding the students to prepare for Competitive exams44(88%)Curriculum contributes/ Motivates to pursue higher studies42(84%)Learning Resources (Library & e-resources)41(82%)Curricular & Extra CO curricular activities39(78%)Seminars / Workshops40(80%)Curriculum learnt suit for47(94%) | QuestionEntertainCurriculum balance between theoretical and practical courses46(92%)4(8%)Curriculum is guiding the students to prepare for Competitive exams44(88%)4(8%)Curriculum contributes/ Motivates to pursue higher studies42(84%)4(8%)Learning Resources (Library & e-resources)41(82%)5(10%)Curricular & Extra CO curricular activities39(78%)7(14%)Seminars / Workshops40(80%)4(8%) | Curriculum balance between theoretical and practical courses46(92%)4(8%)0(0%)Curriculum is guiding the students to prepare for Competitive exams44(88%)4(8%)2(4%)Curriculum contributes/ Motivates to pursue higher studies42(84%)4(8%)4(8%)Learning Resources (Library & e-resources)41(82%)5(10%)4(8%)Curricular & Extra CO curricular activities39(78%)7(14%)2(4%)Seminars / Workshops40(80%)4(8%)4(8%) |

| No | Question | EXCELLENT | VERY GOOD | SATISFACTORY | POOR |
|----|--|-----------|-----------|--------------|-------|
| 1. | | 27(90%) | 2(7%) | 1(3%) | 0(0%) |
| 2 | and the second | 25(83%) | 3(10%) | 2(7%) | 0(0%) |
| 3. | Course has given equal importance to both theory & practical applications | 20(67%) | 8(26%) | 2(7%) | 0(0%) |
| 4. | Course was time critical but did not compromise in its quality | 26(87%) | 3(10%) | 1(3%) | 0(0%) |
| 5. | Student participation in the learning process given importance | 23(77%) | 4(13%) | 3(10%) | 0(0%) |
| 6. | Research work is given equal importance in the curriculum | 17(57%) | 10(33%) | 2(7%) | 1(3%) |
| 7. | Curriculum updated enough & fulfills your expectations | 21(70%) | 7(24%) | 1(3%) | 1(3%) |
| 8. | Add on course topic suggestion needed | 18(60%) | 7(24%) | 4(13%) | 1(3%) |

| s.no. | QUESTIONS | EXCELLENT | VERY GOOD | GOOD | AVERAGE |
|-------|---|-----------|-----------|------|---------|
| 1. | Communication and attitude | 75 % | 15% | 10% | 0% |
| 2. | Technical knowledge and skills | 75% | 20% | 5% | 0% |
| 3. | Quality and relevance of the curriculum and syllabus with the chosen discipline | 87% | 8% | 5% | 0% |
| 4. | The curriculum promotes leadership qualities | 37% | 48% | 10% | 5% |
| 5. | The curriculum promotes team work mentality | 75% | 10% | 10% | 5% |
| 6. | The Curriculum ensures Professional ethics and attitude | 90% | 7%v | 3% | 0% |
| 7. | The Curriculum enhances problem solving mentality and ability to innovate | 79% | 14% | 7% | 0% |
| 8. | Your level and satisfaction with teaching/ learning facilities provided by the college | 69% | 12% | 16% | 3% |
| 9. | Overall impression about the organization | 77% | 18% | 5% | 0% |

PRINCIPAL PRINCIPAL

Lenora Institute of Dental Sciences RAJANAGARAM

 Image: Construction of the second second

ACTION TAKEN REPORT

Academic year 2019-2020

Date: 25-04-2020

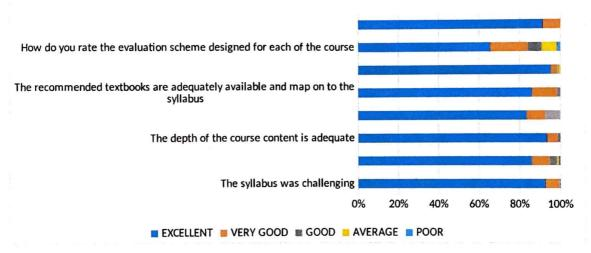
A curriculum committee has been convened by IQAC with all the in-charges/ Heads of the Departments under the chairmanship of the principal to bring feedback analysis to their notice to find out the possibility for any changes offered by their respective departments.

The Head of the Departments in turn have conducted a curriculum meeting in their respective departments and suggested the possibilities in accordance with the demands of the stake holders.

Feedback was collected annually on the curriculum aspects like content, design and implementation. It was collected from different stakeholders like students, alumni, faculty and professionals. Based on the collected and analyzed feedbacks report was prepared and necessary actions were executed and plan of action was formulated.

1.NAME OF THE STAKEHOLDER: STUDENT

A questionnaire was devised to collect the feedback from the students. Responses were recorded on a special five-point scale. The graph below shows the responses of the students. 92.6% of the students felt excellent about syllabus being challenging. 86.5% felt excellent about the content and the relevance of the course while 93.4% responded excellent when asked about whether the depth of the content is adequate. 83.4 % felt excellent about the size of the syllabus in terms of the load of the students. 85.6% felt excellent about the availability of the recommended textbooks. 95.2% felt excellent about the syllabus enabled them to improve the ability to formulate, analyse and solve problems. Overall experience was excellent for 91.3% of the students. 66.5% of the students felt excellent about the evaluation scheme designed for each course.

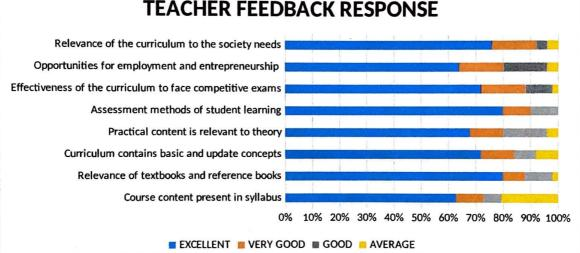


STUDENT FEEDBACK RESPONSE

- **1.** The evaluation systems for each course have been revised by including structured group interview and also self-assessment.
- **2.** Regarding the size of the syllabus in terms of the load of the students, recommendations will be sent to the university and DCI.

2.NAME OF THE STAKEHOLDER: TEACHER

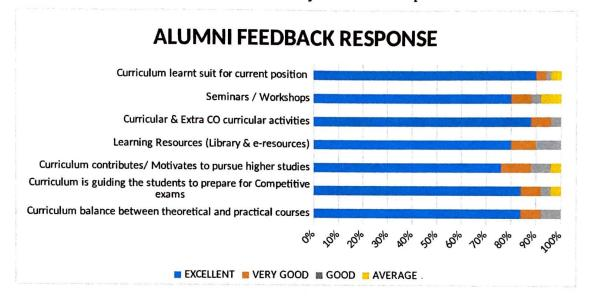
A questionnaire was devised to collect the feedback from the faculty. Responses were recorded using four options. The graph below shows the responses of the teachers. 76% of teachers chose excellent in relation to course content present in the syllabus. 80 % felt excellent for relevance of textbook and reference books and 72% of the teachers opted excellent for curriculum containing basic and updated concepts. 68% of the teachers felt excellent about practical content being relevant to theory. 80% of the teachers felt assessment methods of student learning are excellent. 72% of the teachers responded as excellent when asked about the effectiveness of the curriculum to face competitive exams while 64% felt excellent about the opportunities for employment.76% of the teachers felt excellent about the relevance of the curriculum to the society needs.



- 1. Various outreach activities have been planned to imbibe social values and faculty is encouraged to discuss the topics in detail with clear practical live examples of the contents of the subject.
- 2. Several training programs were organized to improve the competencies for facing the competitive exams.

3.NAME OF THE STAKEHOLDER: ALUMNI

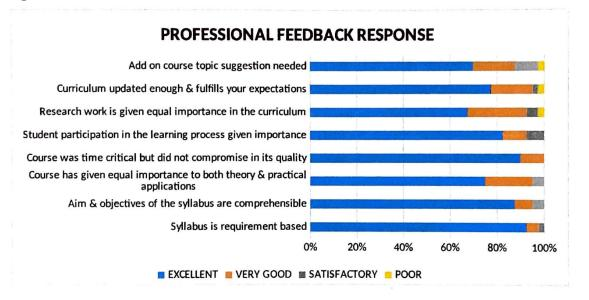
A questionnaire was devised to collect the feedback from the alumni. Responses were recorded using four options. The graph below shows the responses of the alumni.84% of the alumni felt excellent regarding the curriculum balance between theory and practical and 76% chose excellent in relation to contribution of the course to pursue higher studies. 80% felt excellent for learning resources (library & e-resources) and 88% of the alumni opted excellent for curricular and extra Co-curricular activities whereas 80% felt excellent in relation to seminars/workshops. 90% of the alumni felt excellent for the suitability of their current position and curriculum.



- 1. Playground facilities were made available to the students and support was provided in the institution and students are permitted to participate in various events organized by different establishments.
- **2.** Library was provided with internet facilities and the timings are extended and several learning platforms are also included.

4.NAME OF THE STAKEHOLDER: PROFESSIONAL

A questionnaire was devised to collect the feedback from the professionals. Responses were recorded using four options. The graph below shows the responses of the professionals.92.5% of the professionals felt excellent that the syllabus is requirement based and 87.5% chose excellent in relation to the comprehensible aim & objectives of the syllabus.75% felt excellent that course had given equal importance to both theory and practical application and 90% of professionals felt excellent that course time was critical and not compromised in its quality and 72.5% felt excellent as student participation in the learning process was given importance and only 67.5% felt excellent regarding the importance given for research work in the curriculum 77.5% of the alumni felt excellent for updated curriculum and 70% felt excellent need for the add-on course topic.



- **1.** Research activities were encouraged among all the departments and necessary support was given by the institution.
- **2.** Faculty guided the students to conduct research and which also received funding from reputed organizations.
- 3. Scientific journal was restructured for the students to publish their research work.
- 4. MOUs were signed with several institutions to facilitate the research.
- 5. Institution organized and encouraged attending several add-on courses

4.NAME OF THE STAKEHOLDER: EMPLOYER

A questionnaire was devised to collect the feedback from the professionals. Reponses were recorded using 4 options. The graph below shows the responses of the employers. 77% of the employers felt communication and attitude as excellent. 75% felt technical knowledge and skills were excellent. The quality and relevance of the curriculum to the chosen discipline was 90%. 90% employers felt the curriculum ensures professional ethics and attitude. 82% felt the curriculum enhance problem solving mentality and ability to innovate. 77% felt the overall impression about the organisation was excellent.

EMPLOYERS FEED BACK RESPONSE

EXCELLENT VERY GOOD III GOOD AVERAGE



- Playground facilities were made available to the students and support was provided in the institution and students are permitted to participate in various events organized by different establishments.
- Library was provided with internet facilities and the timings are extended and several learning platforms are also included.

| S.N 0 | Question | EXCELLE NT | VERY GOOD | GOOD | AVERA GE | POOR |
|----------|--|---------------|--------------|--------------|-------------|---------|
| 1. | The syllabus was challenging | 213(92.6%) | 15(6.5%) | 2(0.8%) | 0(0%) | 0(0%) |
| 2. | Content of the course and relevance of the units | 199(86.5%) | 20(8.6%) | 9(3.9%) | 2(0.8%) | 2(0.8%) |
| 3. | The depth of the course content is adequate | 215(93.4%) | 12(5.2%) | 3(1.3%) | 0(0%) | 0(0%) |
| 4. | Size of the syllabus in terms of the load of students | 192(83.4%) | 21(9.1%) | 17(7.3%) | 0(0%) | 0(0%) |
| 5. | The recommended textbooks are adequately available and map on to the syllabus | 197(85.6%) | 28(12.1%) | 4(1.7%) | 0(0%) | 0(0%) |
| 6. | Syllabus enabled to improve the ability to formulate, analyze and solve problems | 219(95.2%) | 7(3%) | 2(0.8%) | 2(0.8%) | 0(0%) |
| 7. | How do you rate the evaluation scheme designed for each of the course | 153(66.5%) | 43(18.6%) | 17(7.3%) | 17(7.3%) | 4(1.7%) |
| 8. | Overall Experience | 210(91.3%) | 20(8.6%) | 0(0%) | 0(0%) | 0(0%) |

| S.N 0 | Question | EXCELLENT | VERY GOOD | GOOD | AVERAGE |
|----------|---|-----------|--------------|--------|---------|
| 1. | Course content present in syllabus | 38(76%) | 6(12%) | 4(8%) | 2(25%) |
| 2 | Relevance of textbooks and reference books | 40(80%) | 4(8%) | 5(10%) | 1(2%) |
| 3 | . Curriculum contains basic and update concepts | 36(72%) | 6(12%) | 4(8%) | 4(8%) |
| 4 | Practical content is relevant to theory | 34(68%) | 6(12%) | 8(16%) | 2(4%) |
| 5 | Assessment methods of student learning | 40(80%) | 5(10%) | 5(10%) | 0(0%) |
| 6 | Effectiveness of the curriculum to face competitive exams | 36(72%) | 8(16%) | 5(10%) | 1(2%) |
| 7 | 7. Opportunities for employment and entrepreneurship | | 8(16%) | 8(16%) | 2(4%) |
| 8 | Relevance of the curriculum to the society needs | 38(76%) | 8(16%) | 2(4%) | 2(4%) |

.

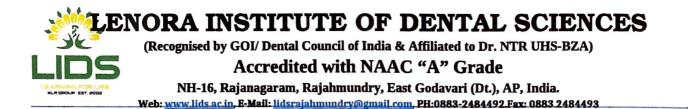
| S.No | Question | EXCELLE | VERY | GOOD | AVERAG |
|------|---|---------|--------|--------|--------|
| , | | NT | GOOD | | Е |
| 1. | Curriculumbalancebetweentheoretical and practical courses | 42(84%) | 4(8%) | 4(8%) | 0(0%) |
| 2. | Curriculum is guiding the students to prepare for Competitive exams | 42(84%) | 4(8%) | 2(4%) | 2(4%) |
| 3. | Curriculum contributes/ Motivates to pursue higher studies | 38(76%) | 6(12%) | 4(8%) | 2 (4%) |
| 4. | Learning Resources (Library & e- resources) | 40(80%) | 5(10%) | 5(10%) | 0(0%) |
| 5. | Curricular & Extra CO curricular activities | 44(88%) | 4(8%) | 2(4%) | 0(0%) |
| 6. | Seminars / Workshops | 40(80%) | 4(8%) | 2(4%) | 4(8%) |
| 7. | Curriculum learnt suit for current position | 45(90%) | 2(4%) | 1(2%) | 2 (4%) |

Table: 4 PROFESSIONAL FEEDBACK RESPONSES

| 5. | Question | EXCELLENT | VERY | SATISFACTORY | POOR |
|----------|---|-----------|----------|--------------|-------------|
| v. No | | | GOOD | | |
| 1 | Syllabus is requirement based | 37(92.5%) | 2(5%) | 1(2.5%) | 0(0%) |
| 2 | Aim & objectives of the syllabus are comprehensible | 35(87.5%) | 3(7.5%) | 2(5%) | 0(0%) |
| 3 | Course has given equal importance to both theory & practical applications | 30(75%) | 8(20%) | 2(5%) | 0(0%) |
| 4 | Course was time critical but did not compromise in its quality | 36(90%) | 4(10%) | 0(0%) | 0(0%) |
| 5 | Student participation in the learning process given importance | 33(82.5%) | 4(10%) | 3(7.5%) | 0(0%) |
| 6 | Research work is given equal importance in the curriculum | 27(67.5%) | 10(25%) | 2(5%) | 1(2.5 %) |
| 7 | Curriculum updated enough & fulfills your expectations | 31(77.5%) | 7(17.5%) | 1(2.5%) | 1(2.5 %) |
| 8 | Add on course topic suggestion needed | 28(70%) | 7(17.5%) | 4(10%) | 1(2.5 %) |

| .no. | QUESTIONS | EXCELLENT | VERY GOOD | GOOD | AVERAGE |
|------|---|-----------|-----------|------|---------|
| 1. | Communication and attitude | 77 % | 13% | 10% | 0% |
| 2. | Technical knowledge and skills | 75% | 20% | 5% | 0% |
| 3. | Quality and relevance of the curriculum and syllabus with the chosen discipline | 90% | 5% | 5% | 0% |
| 4. | The curriculum promotes leadership qualities | 37% | 48% | 10% | 5% |
| 5. | The curriculum promotes team work mentality | 75% | 15% | 10% | 0% |
| 6. | The Curriculum ensures Professional ethics and attitude | 90% | 10%v | 0% | 0% |
| 7. | The Curriculum enhances problem solving mentality and ability to innovate | 82% | 18% | 0% | 0% |
| 8. | Your level and satisfaction with teaching/ learning facilities provided by the college | 69% | 15% | 16% | 0% |
| 9. | Overall impression about the organization | 77% | 23% | 0% | 0% |

PRINCIPAL PRINCIPAL Lenora Institute of Dental Sciences RAJANAGARAM



ACTION TAKEN REPORT

Academic year 2018-2019 Date: 29-04-2019

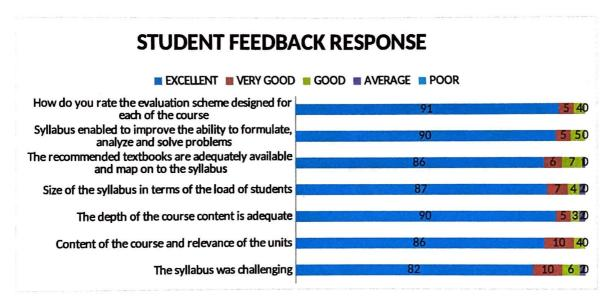
A curriculum committee has been convened by IQAC with all the in-charges/ Heads of the Departments under the chairmanship of the principal to bring feedback analysis to their notice to find out the possibility for any changes offered by their respective departments.

The Head of the Departments in turn have conducted a curriculum meeting in their respective departments and suggested the possibilities in accordance with the demands of the stake holders.

Feedback was collected annually on the curriculum aspects like content, design and implementation. It was collected from different stakeholders like students, alumni, faculty and professionals. Based on the collected and analyzed feedbacks report was prepared and necessary actions were executed and plan of action was formulated.

1. NAME OF THE STAKEHOLDER: STUDENT

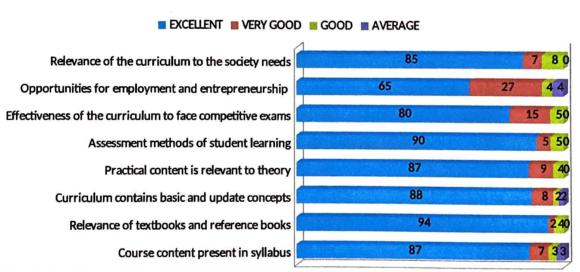
A questionnaire was devised to collect the feedback from the students. Responses were recorded on a special five-point scale. The graph below shows the responses of the students. 91% of the students felt excellent about syllabus being challenging. 86% felt excellent about the content and the relevance of the course while 90% responded excellent when asked about whether the depth of the content is adequate. 87% felt excellent about the size of the syllabus in terms of the load of the students. 86% felt excellent about the availability of the recommended textbooks. 90% felt excellent about the syllabus enabled them to improve the ability to formulate, analyse and solve problems. Overall experience was excellent for 86% of the students. 91% of the students felt excellent about the evaluation scheme designed for each course.



- 1. The evaluation systems for each course have been revised by including structured group interview and also self-assessment.
- 2. Regarding the size of the syllabus in terms of the load of the students, recommendations will be sent to the university and DCI.

2. NAME OF THE STAKEHOLDER: TEACHER

A questionnaire was devised to collect the feedback from the faculty. Responses were recorded using four options. The graph below shows the responses of the teachers. 87% of teachers chose excellent in relation to course content present in the syllabus. 94% felt excellent for relevance of textbook and reference books and 88% of the teachers opted excellent for curriculum containing basic and updated concepts. 87% of the teachers felt excellent about practical content being relevant to theory. 90% of the teachers felt assessment methods of student learning are excellent.80% of the teachers responded as excellent when asked about the effectiveness of the curriculum. 85% of the teachers felt excellent about the relevance of the curriculum to the society needs.

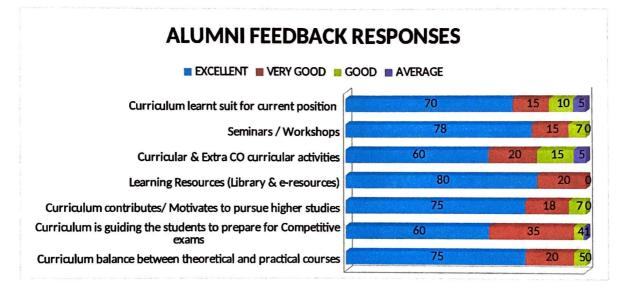


TEACHERS' FEEDBACK RESPONSES

- 1. Various outreach activities has been planned to imbibe social values and faculty is encouraged to discuss the topics in detail with clear practical live examples of the contents of the subject.
- 2. Several training programs were organized to improve the competencies for facing the competitive exams.

,3. NAME OF THE STAKEHOLDER: ALUMNI

A questionnaire was devised to collect the feedback from the alumni. Responses were recorded using four options. The graph below shows the responses of the alumni.75% of the alumni felt excellent regarding the curriculum balance between theory and practical and 75% chose excellent in relation to contribution of the course to pursue higher studies.80% felt excellent for learning resources (library & e-resources) and 60% of the alumni opted excellent for curricular and extra Co-curricular activities. whereas 78% felt excellent in relation to seminars/workshops.70% of the alumni felt excellent for the suitability of their current position and curriculum.

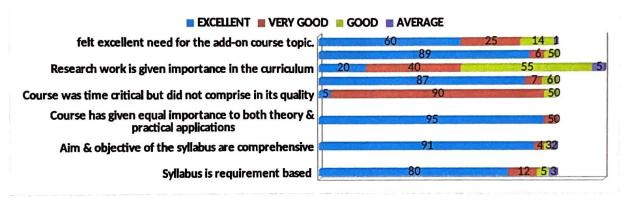


- 1. Playground facilities were made available to the students and support was provided in the institution and students are permitted to participate in various events organized by different establishments.
- 2. Library was provided with internet facilities and the timings are extended and several learning platforms are also included.

4.NAME OF THE STAKEHOLDER: PROFESSIONAL

A questionnaire was devised to collect the feedback from the professionals. Responses were recorded using four options. The graph below shows the responses of the professionals.80% of the professionals felt excellent that the syllabus is requirement based and 91% chose excellent in relation to the comprehensible aim & objectives of the syllabus.95% felt excellent that course had given equal importance to both theory and practical application and 90% of professionals felt excellent that course time was critical and not compromised in its quality and 87% felt excellent as student participation in the learning process was given importance and only 55% felt excellent regarding the importance given for research work in the curriculum 89% of the alumni felt excellent for updated curriculum and 60% felt excellent need for the add-on course topic.

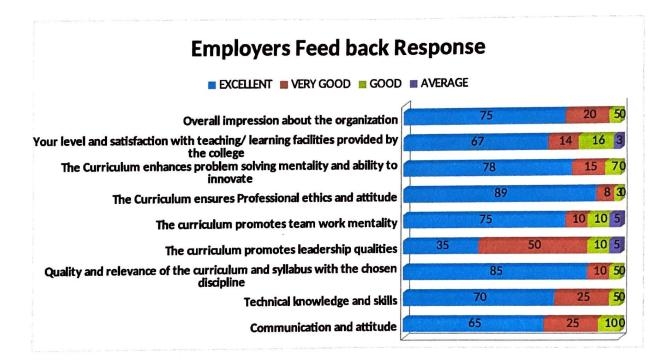
Professional feed back response



- 1. Research activities were encouraged among all the departments and necessary support was given by the institution.
- 2. Faculty guided the students to conduct research and which also received funding from reputed organizations.
- 3. Scientific journal was restructured for the students to publish their research work.
- 4. MOU's were signed with several institutions to facilitate the research.
- 5. Institution organized and encouraged attending several add-on courses

5. NAME OF THE STAKEHOLDER: EMPLOYER

A questionnaire was devised to collect the feedback from the professionals. Reponses were recorded using 4 options. The graph below shows the responses of the employers. 65% of the employers felt communication and attitude as excellent. 70% felt technical knowledge and skills were excellent. The quality and relevance of the curriculum to the chosen discipline was 85%. 90% employers felt the curriculum ensures professional ethics and attitude. 82% felt the curriculum enhance problem solving mentality and ability to innovate. 75% felt the overall impression about the organisation was excellent.



- 1. Students were encouraged to communicate in English language during college working hours.
- 2. Students were assigned to include relapse cases in clinics to improve technical knowledge and skills
- 3. Problem based learning is encouraged in students to improve mental abilities.

| able: | | EEDBACK RESP | ONSES | | | |
|-------|---|--------------|-------|------|---------|------|
| S.No | Question | EXCELLENT | VERY | GOOD | AVERAGE | POOR |
| 1. | The syllabus was challenging | 164 (82%) | 10% | 6% | 2% | 0% |
| 2. | Content of the course and relevance of the units | 86% | 10% | 4% | 0% | 0% |
| 3. | The depth of the course content is adequate | 90% | 5% | 3% | 2% | 0% |
| 4. | Size of the syllabus in terms of the load of students | 87% | 7% | 4% | 2% | 0% |
| 5. | The recommended textbooks are adequately available and map on to the syllabus | 86% | 6% | 7% | 1% | 0% |
| 6. | Syllabus enabled to improve the ability to formulate, analyze and solve problems | 90% | 5% | 5% | 0% | 0% |
| 7. | How do you rate the evaluation scheme designed for each of the course | 91% | 5% | 4% | 0% | 0% |
| 8. | Overall Experience | 85% | 12% | 3% | 0% | 0% |

Total no of responses:200

| 5.N | Question | EXCELLENT | VERY GOOD | GOOD | AVERAGE |
|---------|---|-----------|--------------|------|---------|
| 0 1. | Course content present in syllabus | 87% | 7% | 3% | 3% |
| 2. | Relevance of textbooks and reference books | 95% | 2% | 4% | 0% |
| 3. | Curriculum contains basic and update concepts | 88% | 8% | 2% | 2% |
| 4. | Practical content is relevant to theory | 87% | 9% | 4% | 0% |
| 5. | Assessment methods of student learning | 90% | 5% | 5% | 0% |
| 6. | Effectiveness of the curriculum to face competitive exams | 80% | 15% | 5% | 0% |
| 7. | Opportunities for employment and entrepreneurship | 65% | 27% | 45 | 4% |
| 8. | A | 85% | 7% | 8% | 0% |

Table: 3

ALUMNI FEEDBACK RESPONSES

| S.N | Question | EXCELLENT | VEDV COOD | | |
|-----|---|------------------|-----------|------|----------|
| 0 | | | VERY GOOD | GOOD | AVERAGE |
| 1. | Curriculum balance between theoretical and practical courses | 75% | 20% | 5% | 0% |
| 2. | Curriculum is guiding the students to prepare for Competitive exams | 60% | 35% | 4% | 1% |
| 3. | Curriculum contributes/ Motivates to pursue higher studies | 75% | 18% | 7% | 0% |
| 4. | Learning Resources (Library & e-resources) | 80% | 20% | 0% | 0% |
| 5. | Curricular & Extra CO curricular activities | 60% | 20% | 15% | 5% |
| 6. | Seminars / Workshops | 78% | 15% | 7% | 00/ |
| 7. | Curriculum learnt suit for current position | 70% | 15% | 10% | 0% 5% |
| | То | tal no of respon | ses:40 | | A |

г

| S.N | Question | EXCELLENT | VERY GOOD | SATISFACTORY | POOR | |
|-----|---|-----------|-----------|--------------|------|--|
| 0 | | | | | | |
| 1. | Syllabus is requirement based | 80% | 12% | 5% | 3% | |
| 2. | Aim & objectives of the syllabus are comprehensible | 91% | 4% | 3% | 2% | |
| 3. | Course has given equal importance to both theory & practical applications | 95% | 5% | 0% | 0% | |
| 4. | Course was time critical but did not compromise in its quality | 5% | 90% | 5% | 0% | |
| 5. | learning process given importance | 87% | 7% | 6% | 0% | |
| 6. | Research work is given equal importance in the curriculum | 20% | 40% | 55% | 5% | |
| 7. | Curriculum updated enough & fulfills your expectations | 89% | 6% | 5% | 0% | |
| 8. | Add on course topic suggestion needed | 60% | 25% | 14% | 1% | |

| Table | Table :5 EMPLOYERS FEEDBACK REPONSE | | | | | |
|-------|---|---------------|--------------|--------------|------|--|
| S.No | Questions | EXCELLEN T | VERY GOOD | SATISFACTORY | POOR | |
| 1. | Communication and attitude | 65% | 25% | 10% | 0% | |
| 2. | Technical knowledge and skills | 78% | 16% | 4% | 2% | |
| 3. | Quality and relevance of the curriculum and syllabus with the chosen discipline | 70% | 25% | 5% | 0% | |
| 4. | The curriculum promotes leadership qualities | 72% | 18% | 4% | 6% | |
| 5. | The curriculum promotes team work mentality | 85% | 10% | 5% | 0% | |
| 6. | The Curriculum ensures Professional ethics and attitude | 90% | 7% | 3% | 0% | |
| 7. | The Curriculum enhances problem solving mentality and ability to innovate | 82% | 12% | 5% | 1% | |
| 8. | Your level and satisfaction with teaching/ learning facilities provided by the college | 72% | 19% | 9% | 0% | |
| 9. | Overall impression about the organization | 75% | 20% | 5% | 0% | |
| | TOTAL RESPONSE | S = 30 | | | | |

,

,

W PRINCIPAL Lenora Institute of Dental Sciences RAJANAGARAM

9

Image: Structure of the st

ACTION TAKEN REPORT

Academic year 2017-2018

Date: 30-04-2018

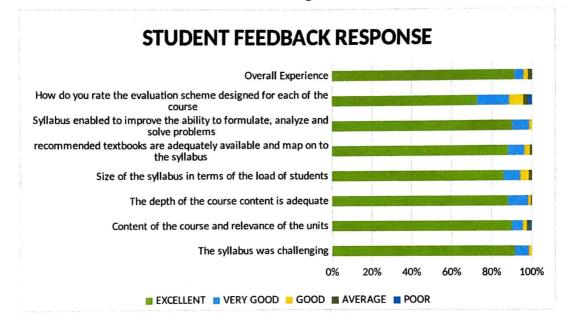
A curriculum committee has been convened by IQAC with all the in-charges/ Heads of the Departments under the chairmanship of the principal to bring feedback analysis to their notice to find out the possibility for any changes offered by their respective departments.

The Head of the Departments in turn have conducted a curriculum meeting in their respective departments and suggested the possibilities in accordance with the demands of the stake holders.

Feedback was collected annually on the curriculum aspects like content, design and implementation. It was collected from different stakeholders like students, alumni, faculty and professionals. Based on the collected and analyzed feedbacks report was prepared and necessary actions were executed and plan of action was formulated.

1.NAME OF THE STAKEHOLDER: STUDENT

A questionnaire was devised to collect the feedback from the students. Responses were recorded on a special five-point scale. The graph below shows the responses of the students. **90.4%** of the students felt excellent about syllabus being challenging. **90%** felt excellent about the content and the relevance of the course while **88%** responded excellent when asked about whether the depth of the content is adequate. **85.7%** felt excellent about the size of the syllabus in terms of the load of the students. **89.5%** felt excellent about the availability of the recommended textbooks. **90%** felt excellent about the syllabus enabled them to improve the ability to formulate, analyse and solve problems. Overall experience was excellent for **90.9%** of the students. **72.8%** of the students felt excellent about the evaluation scheme designed for each course.

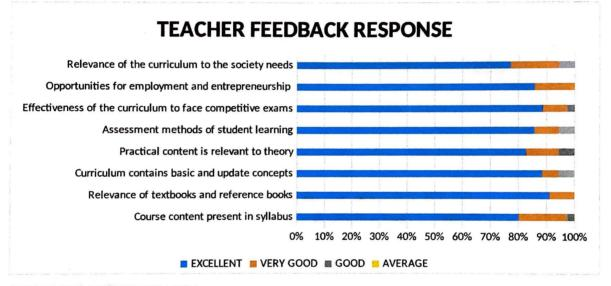


ACTION TAKEN REPORT:

- **1.** The evaluation systems for each course have been revised by including structured group interview and also self-assessment.
- **2.** Regarding the size of the syllabus in terms of the load of the students, recommendations will be sent to the university and DCI.

2.NAME OF THE STAKEHOLDER: TEACHER

A questionnaire was devised to collect the feedback from the faculty. Responses were recorded using four options. The graph below shows the responses of the teachers. 80% of teachers chose excellent in relation to course content present in the syllabus. 85.7% felt excellent for relevance of textbook and reference books and 88.5% of the teachers opted excellent for curriculum containing basic and updated concepts. 82.8% of the teachers felt excellent about practical content being relevant to theory. 85.7% of the teachers felt assessment methods of student learning are excellent. 88.5% of the teachers responded as excellent when asked about the effectiveness of the curriculum to face competitive exams while 85.7% felt excellent about the relevance of the teachers felt excellent about the relevance of the curriculum to the society needs.



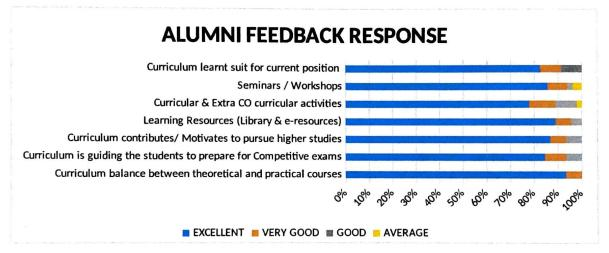
ACTION TAKEN REPORT:

- **1.** Various outreach activities have been planned to imbibe social values and faculty is encouraged to discuss the topics in detail with clear practical live examples of the contents of the subject.
- **2.** Several training programs were organized to improve the competencies for facing the competitive exams.

3

3. NAME OF THE STAKEHOLDER: ALUMNI

A questionnaire was devised to collect the feedback from the alumni. Responses were recorded using four options. The graph below shows the responses of the alumni. 93.3% of the alumni felt excellent regarding the curriculum balance between theory and practical and 86.6% chose excellent in relation to contribution of the course to pursue higher studies. 88.8% felt excellent for learning resources (library & e-resources) and 77.7% of the alumni opted excellent for curricular and extra Co-curricular activities whereas 88.8% felt excellent in relation to seminars/workshops. 82.2% of the alumni felt excellent for the suitability of their current position and curriculum.

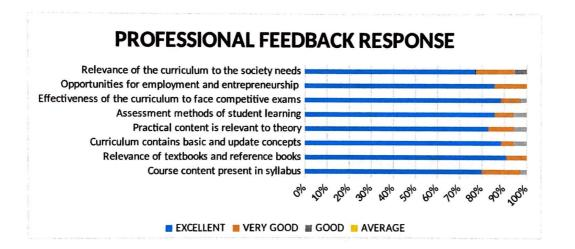


ACTION TAKEN REPORT:

- 1. Playground facilities were made available to the students and support was provided in the institution and students are permitted to participate in various events organized by different establishments.
- **2.** Library was provided with internet facilities and the timings are extended and several learning platforms are also included.

4.NAME OF THE STAKEHOLDER: PROFESSIONAL

A questionnaire was devised to collect the feedback from the professionals. Responses were recorded using four options. The graph below shows the responses of the professionals. 78.5% of the professionals felt excellent that the syllabus is requirement based and 89.2% chose excellent in relation to the comprehensible aim & objectives of the syllabus. 71.4% felt excellent that course had given equal importance to both theory and practical application and 92.8% of professionals felt excellent that course time was critical and not compromised in its quality and 78.5% felt excellent as student participation in the learning process was given importance and only 64.2% felt excellent regarding the importance given for research work in the curriculum 71.4% of the alumni felt excellent for updated curriculum and 67.8% felt excellent need for the add-on course topic.



ACTION TAKEN REPORT:

- **1.** Research activities were encouraged among all the departments and necessary support was given by the institution.
- **2.** Faculty guided the students to conduct research and which also received funding from reputed organizations.
- 3. Scientific journal was restructured for the students to publish their research work.
- 4. MOU's were signed with several institutions to facilitate the research.
- 5. Institution organized and encouraged attending several add-on courses

5.NAME OF THE STAKEHOLDER: EMPLOYER

A questionnaire was devised to collect the feedback from the professionals. Reponses were recorded using 4 options. The graph below shows the responses of the employers. 72% of the employers felt communication and attitude as excellent. 75% felt technical knowledge and skills were excellent. The quality and relevance of the curriculum to the chosen discipline was 87%. 90% employers felt the curriculum ensures professional ethics and attitude. 79% felt the curriculum enhance problem solving mentality and ability to innovate. 77% felt the overall impression about the organisation was excellent.



ACTION TAKEN REPORT:

1. Playground facilities were made available to the students and support was provided in the institution and students are permitted to participate in various events organized by different establishments.

2. Library was provided with internet facilities and the timings are extended and several learning platforms are also included.

| | | | 1 | 0007 | ANDDAOD | DOOD |
|------|--|------------|--------------|--------------|----------|----------|
| S.No | Question | EXCELLENT | VERY GOOD | GOOD | AVERAGE | POOR |
| 1. | The syllabus was challenging | 190(90.4%) | 15(7.1%) | 3(1.4%) | 2(0%) | 0(0%) |
| 2. | Content of the course and relevance of the units | 189(90%) | 12(5.7%) | 4(1.9%) | 3(1.4%) | 2(0.95%) |
| 3. | The depth of the course content is adequate | 185(88%) | 21(10%) | 3(1.4%) | 1(0.4%) | 0(0%) |
| 4. | Size of the syllabus in terms of the load of students | 180(85.7%) | 18(8.5%) | 9(4.2%) | 3(1.4%) | 0(0%) |
| 5. | The recommended textbooks are adequately available and map on to the syllabus | | 14(8.5%) | 6(2.8%) | 2(0.95%) | 0(0%) |
| 6. | Syllabus enabled to improve the ability to formulate, analyze and solve problems | | 18(8.5%) | 3(1.4% | 0(0%) | 0(0%) |
| 7 | . How do you rate the evaluation scheme designed for each of the course | | 34(16.1%) | 15(7.1 %) | 5(2.3%) | 3(2%) |
| 8 | . Overall Experience | 191(90.9%) | 10(4.7%) | 5(2.3%) | 4(1.9%) | 0(0%) |

Table: 2

S.No

1.

| TEACHERS FEEDBACK RESPONSES | | | | | |
|--|-----------|----------|---------|---------|--|
| Question | EXCELLENT | VERY | GOOD | AVERAGE | |
| | | GOOD | | | |
| Course content present in syllabus | 28(80%) | 6(17.1%) | 1(2.8%) | 0(0%) | |
| Relevance of textbooks and reference books | 30(85.7%) | 3(8.5%) | 2(0%) | 0(0%) | |
| Curriculum contains basic and | 31(88.5%) | 2(5.7%) | 2(5.7%) | 0(0%) | |

R 2.)%) r 3. C)%) update concepts Practical content is relevant to 4. 29(82.8%) 4(11.4%) 2(5.7%) 0(0%) theory 30(85.7%) Assessment methods of student 5. 3(8.5%) 2(5.7%) 0(0%) learning Effectiveness of the curriculum 31(88.5%) 6. 3(8.5%) 1(2.8%) 0(0%) to face competitive exams Opportunities for employment 30(85.7%) 7. 5(14.2%) 0(0%) 0(0%) and entrepreneurship Relevance of the curriculum to 8. 27(77.1%) 2(5.7%) 0(0%) 6(17.1%) the society needs Total no of responses:35

Table: 3

ALUMNI FEEDBACK RESPONSES

| S.No | Question | EXCELLENT | VERY | GOOD | AVERAGE |
|------|---|------------------|----------|---------|---------|
| | | | GOOD | | |
| 1. | Curriculum balance between theoretical and practical courses | 42(93.3%) | 3(6.6%) | 0(0%) | 0(0%) |
| 2. | Curriculum is guiding the students to prepare for Competitive exams | 38(84.4%) | 4(8.8%) | 3(6.6%) | 0(0%) |
| 3. | Curriculum contributes/ Motivates to pursue higher studies | 39(86.6%) | 3(6.6%) | 3(6.6%) | 0 (0%) |
| 4. | Learning Resources (Library & e- resources) | 40(88.8%) | 3(6.6%) | 2(4.4%) | 0 (0%) |
| 5. | Curricular & Extra CO curricular activities | 35(77.7%) | 5(11.1%) | 4(8.8%) | 1(2.2%) |
| 6. | Seminars / Workshops | 40(88.8%) | 4(8.8%) | 1(2.2%) | 0(4%) |
| 7. | Curriculum learnt suit for current position | 37(82.2%) | 4(8.8%) | 4(8.8%) | 0 (0%) |
| | Total n | o of responses:4 | 5 | | 1 |

Table: 4

PROFESSIONAL FEEDBACK RESPONSES

| 5.N | Question | EXCELLENT | VERY | SATISFACT | POOR |
|-----|---|-----------|----------|-----------|---------|
|) | | | GOOD | ORY | |
| 1. | Syllabus is requirement based | 22(78.5%) | 2(7.1%) | 3(10.7%) | 1(3.5%) |
| 2. | Aim & objectives of the syllabus are comprehensible | 25(89.2%) | 3(10.7%) | 0(0%) | 0(0%) |
| 3. | Course has given equal importance to both theory & practical applications | 20(71.4%) | 4(14.2%) | 4(14.2%) | 0(0%) |
| 4. | Course was time critical but did not compromise in its quality | 26(92.8%) | 2(7.1%) | 0(0%) | 0(0%) |
| 5. | Student participation in the learning process given importance | 22(78.5%) | 4(14.2%) | 2(7.1%) | 0(0%) |
| 6. | Research work is given equal importance in the curriculum | 18(64.2%) | 9(32.1%) | 1(3.5%) | 0(0%) |
| 7. | Curriculum updated enough & fulfills your expectations | 20(71.4%) | 5(17.8%) | 3(10.7%) | 0(0%) |
| 8. | Add on course topic suggestion | 19(67.8%) | 7(25%) | 2(7.1%) | 0(0%) |

Table: 5 Employers Feedback Response

| .no. | QUESTIONS | EXCELLENT | VERY GOOD | GOOD | AVERAGE |
|------|---|-----------|-----------|------|---------|
| 1. | Communication and attitude | 72 % | 15% | 13% | 0% |
| 2. | Technical knowledge and skills | 75% | 20% | 5% | 0% |
| 3. | Quality and relevance of the curriculum and syllabus with the chosen discipline | 87% | 8% | 5% | 0% |
| 4. | The curriculum promotes leadership qualities | 39% | 50% | 12% | 2% |
| 5. | The curriculum promotes team work mentality | 75% | 12% | 8% | 5% |
| 6. | The Curriculum ensures Professional ethics and attitude | 90% | 10%v | 0% | 0% |
| 7. | The Curriculum enhances problem solving mentality and ability to innovate | 79% | 14% | 7% | 0% |
| 8. | Your level and satisfaction with teaching/ learning facilities provided by the college | 72% | 15% | 13% | 0% |
| 9. | Overall impression about the organization | 77% | 18% | 5% | 0% |

PŖ Lenora Institute of Dental Science RAJANAGARAM